# Stellar and planetary formation Observational evidence

Planets and Astrobiology (2018-2019) G. Vladilo

Challenges posed by the study of stellar/planetary formation

## Observational challenges:

Transient and (often) hidden event, difficult to observe

In the case of the Solar System the event has taken place in a remote past, and
must be reconstructed using present-day evidence. Only in recent year
astronomical observations have become able to cast light on the stages of stellar
and planetary formation

## Theoretical challenges:

Process that takes place in multiple stages, each one dominated by different physical processes, and involves interactions between a large number of components

# Stages preceding star formation

- The star formation process is associated with the presence of interstellar gas in molecular form
- Molecular gas that drives star formation can be found:
  - inside large complexes of molecular clouds
  - in isolated dense cores (known as Blok globules)
- Dense molecular cores can be associated with:
  - Cores without stars indicative of the stages that precede star formation
  - Protostellar objects indicative of the early stages of star formation

3

#### Globules without stars

Lada et al. (2007; PPV)

- Observational techniques
- Stellar counts
  - Near infrared colour excesses
     H (1.65 μm) and K (2.2 μm) bands
- Example in the figure

ESO image of Globule Barnard 68 in the optical (top) and infrared (bottom) bands The cloud is completely opaque in the optical range and relatively transparent in the infrared

This behaviour reflects a general property of the interstellar medium, which is more transparent at longer wavelengths than at shorter wavelengths

Alves et al. (2001)





#### Globules without stars

Alves et al. (2001)

- Study of the internal structure of globules
  - From the stellar counts one can estimate the extinction at each location of the core

$$A_{\lambda}$$
 (mag) = -2.5 log<sub>10</sub> ( $I_{\lambda} / I_{\lambda 0}$ )

- In this way one can build a map of extinction values as a function of position
- From an azimutal average of the 2D map, one then calculates a radial profile of extinction





2

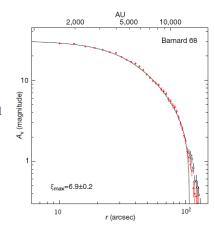
# Molecular cores in equilibrium

- Similar results of equilibrium between pressure and selfgravitation have been found in other isolated globules and molecular cores without stars
  - Such equilibrium configurations are believed to represent the initial conditions that characterize dense cores before the onset of star formation
  - Sizes of globules are in the order of <u>several thousands AU</u>, still much larger than the typical size of planetary systems

7

# Globules without stars

- Structure of the core B68
  - Alves et al. (2001)
  - The radial profile is well fitted by a "Bonnor-Ebert" sphere
     Isothermal gas sphere with internal pressure in equilibrium with self-gravitation and external pressure
  - This result indicates that the globule is in an equilibrium configuration, rather than in a transient phase



Early stages of star formation

# Outflows and molecular jets

- Outflows from young stellar objects provide one of the signatures of star formation easier to observe
  - The first examples, associated to Herbig-Haro (HH) objects, were discovered around the 1950's


HH objects are peculiar nebulosities located in the vicinity of dark clouds in regions of recent star formation

Evidence for collisional shock waves were found from the analysis of HH spectra in the 1970's Later it was found some of the HH objects are associated with outflows beamed into two narrow. oppositely directed jets (bipolar jets)

HST image of Herbig Haro object HH47

The bar at the bottom indicates the scale (1000 AU)





Example: Herbig-Haro object HH111 Superposition of HST images in the optical (left) and infrared (right) spectral bands The source of the jet is deeply embedded in a molecular

cloud and cannot be observed in the optical band

The jet is associated with young stars of low mass

# Observational properties of molecular jets

Velocity

In the order of  $\sim 50$  km/s, but wavelength-dependent Primary jets with the highest velocities are observed in the most energetic spectral bands (e.g., in the X band) Secondary fluxes with lower velocities are observed in spectral bands of lower energy

Evolution

The density of the gas tends to decrease with time The jet velocity tends to increase

- Sizes
  - $\sim 10^4 \ AU$  (much larger than the globules)
- Associated stellar objects

Often not detected in the optical band In some cases, T Tauri stars have been found

11

# Outflows and molecular jets: interpretation

- Jets were not predicted to exist by theories of star formation
- The observations, as well as theoretical considerations, indicate that collimated jets are oriented along the rotation axis of the protostar and obtain their energy from accretion
  - The presence of a bipolar outflow indicates that the (unseen) protostar is accumulating material from the surrounding cloud via an accretion disk
- The physical mechanism that provides energy to the jets is related to the conservation of angular momentum in presence of an accretion disk
- Collimated fluxes of gas have been discovered around much larger astrophysical systems, such as AGNs (Active Galactic Nuclei)
- Despite differences in size, the common physical ingredients are believed to be accretion, rotation, and magnetic fields

# Young Stellar Objects

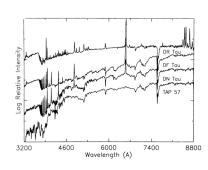
We focus on the early stages of late-type stars  $(M_* \sim 0.2 - 2 M_{\odot})$ 

A similar phenomenology also exists for Ae/Be stars, the early stages of more massive stars

13

## T Tauri stars

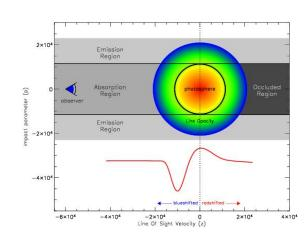
- T Tauri stars are found in Galactic regions of star formation
  - Sometimes they are associated with jets and HH objects
- The optical spectra of T Tauri stars indicate that they are late-type stars, with a series of peculiar characteristics
  - Strong emissions of Hα, CaII H & K Suggestive of intense chromospheric activity
  - P-Cygni profiles Suggestive of strong stellar winds



Spectra of T Tauri stars Bertout (1989)

#### P-Cygni profiles

- Signatures of stellar gas outflows (stellar winds)



15

## T Tauri stars

• Signatures of young age

High rotational velocities,  $V \sin i$ 

In the early stages after star formation, stars are characterized by high rotational velocity, resulting from conservation of angular momentum of the accreting disk

Rotational rate is damped with time, probably as a result of magnetohydrodynamical effects that dissipate rotational energy

#### Strong Li lines

Lithium nuclei, produced in the Big Bang nucleosynthesis, can be destroyed in stellar interiors, even at relatively low temperatures The external, convective layers of late-type stars drive surface lithium in inner regions where it is destroyed

As a result, the Li abundances decrease with time and strong Li lines are a signature of young age

## T Tauri stars

- Observations in other spectral bands confirm the peculiar nature of T Tauri stars
  - They often show infrared excess (1-10  $\mu$ m) Indicative of cold dust
  - They emit in the X-ray band Indicative of coronal gas with very high temperature ( $\sim 10^6$  K)
- There are two types of T Tauri stars:
  - Classic T Tauri stars
     Strong Hα emission line
     Infrared excess (1-10 μm)
  - Weak-line T Tauri stars
     Discovered in X rays
     Weak Hα emission
     Without infrared excess

17

# T Tauri stars

• The location in the HR diagram confirms that T Tauri stars are very young objects

Overluminous with respect to main-sequence stars of the same spectral type

#### Pre-main sequence stars

sequence

Figure: HR diagram of T Tauri stars
Filled circles: classic T Tauri
Empty circles: weak-lines T Tauri
The symbol size scales with the star
rotational velocity, V sin i
Solid lines: pre-main sequence
evolutionary track for stars of
different masses
Dashed line: zero age main