# Exoplanets Introduction

Planets and Astrobiology (2018-2019) G. Vladilo

# Importance of the study of extrasolar planets

- Main scientific motivations
  - Setting our understanding of <u>planetary physics in a global context</u>
     Planetary physics so far only based on the Solar System
     Testing models of formation and evolution of planetary systems
  - Understanding how general are the Solar System properties
     Architecture: dichotomy between rocky and giant planets
     Dynamical properties: nearly circular and aligned orbits
  - Setting terrestrial life in a universal context
     Quantifying the frequency of planets that have suitable conditions for hosting life ("habitable planets")

# Importance of the study of extrasolar planets

- Technological and scientific spin-offs
  - Exoplanet observations are <u>driving huge technological improvements</u> to classical astronomical instrumentation

Imaging, coronagraphy, high resolution spectroscopy, photometry, interferometry, etc.

Stellar physics strongly benefits from exoplanet observations

A huge amount of high quality stellar measurements is becoming available

Studies of asteroseismology, microvariability, ...

Exoplanet science is providing fresh motivation to improve our understanding of stellar physics and stellar chemical abundances

 In turn, exoplanet studies will benefit from the higher level of understanding of stellar properties

3

# Planet definition for extrasolar systems

- Orbiting sub-stellar objects are referred as planets is their mass is less than ~13 M<sub>t</sub>
- The definition of planet adopted for the Solar System cannot be fully applied to extrasolar planetary systems
  - We can test whether its mass is below the deuterium burning limit ( $M\sim13~{\rm M_J}$ ), but we cannot experimentally determine whether the exoplanet has cleared its orbit
- Attempts to formulate a precise definition of a planet face a number of difficulties
  - (Basri & Brown 2006, Ann. Rev. Earth Plan. Sci., 34, 193)
- A definition free of upper and lower mass limits is:
  - A planet is an end product of disk accretion around a primary star of substar

2

# Planet definition for extrasolar systems

A simple metric has been proposed to determine whether a planet can clear its orbital zone during a characteristic time scale,  $t_{\star}$ ,

such as the main-sequence life time of its central star (Margot 2015)

The feeding zone must scale with the Hill radius

$$R_{\rm H} = \left(\frac{M_{\rm p}}{3M_{\star}}\right)^{1/3} a_{\rm p}.$$

where  $M_p$  is the planet mass,  $a_p$  the radius of the(circular) orbit, and  $M_*$  the mass of the central star

In practice, the Hill radius is the radius within which the gravity of one object dominates that of other bodies within the system

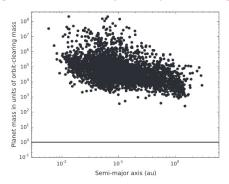
4

## Planet definition for extrasolar systems

Requiring that the planet has cleared its orbit in a time scale less than the age of the planetary system, a lower limit can be derived (Margot 2015)

$$M_{\rm p} > f(C, M_{\star}, a_{\rm p}, t_{\star})$$
  
 $t_{\star} = t_{\star} (M_{\star})$  stellar age

Example: application of the clearing mass algorithm to Kepler exoplanets



# Extrasolar planetary systems Generalization of planetary orbits to the case of binary stars

- · Solar System planets orbit a single star
- Many stars occur in binary or multiple star systems
  - Nearby G-K dwarfs, for example, are known to occur more often in binary or multiple systems than they do in isolation
- Many young binaries are known to possess disks, either around one of the stars (circumstellar disk) or surrounding both stars (circumbinary disk) which, in analogy to single stars, may provide the accretion material necessary for planet formation
- The presence of one or more planets around a binary or multiple star system is limited by considerations of dynamical stability

- 1

# Stable planetary orbits around binary stars

### Several types of stable orbits around binary stars are possible in principle

- S-type orbits
  - The planet lies in a circumstellar orbit, i.e. orbiting either the primary or the secondary star
- P-type orbits
  - The planet lies in a circumbinary orbit, i.e. orbiting both stars
- L-type orbits
  - The planet lies in a 1:1 "Trojan" resonance around L4 or L5 Lagrange points

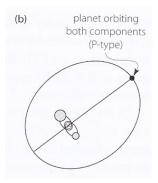
8

## P-type orbits

### • P-type orbits

- The planet lies in a circumbinary orbit, i.e. orbiting both stars
- Numerical simulations indicate that the P-type planetary orbit is stable for semimajor axes exceeding a critical value

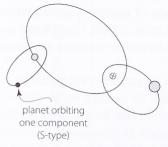
Only wide P-type orbits are stable



# S-type orbits

## • S-type orbits

- The planet orbits either the primary or the secondary star
- The gravitational force of the secondary induces orbital perturbations
  - The perturbative effect varies with the companion star mass and according to the eccentricity and semimajor axis of the binary which together determine the closest approach of the planet to the secondary
- Simulations indicate that the S-type planetary orbit is stable for semimajor axes below a critical value



Stable S-type orbits must be close to the planet's central star

# Detection methods of exoplanets

### • Direct methods

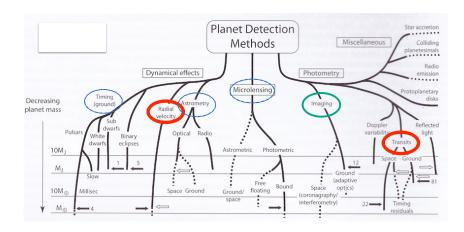
-Direct imaging of the planet

### Indirect methods

-Mostly based on effects induced on the host star Gravitational perturbation of the stellar motion Variations of the stellar luminosity

11

# Exoplanet detection methods



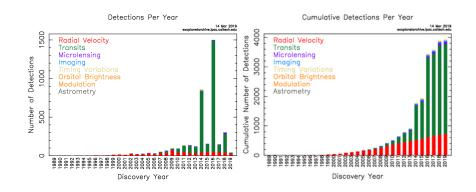
# Exoplanet catalogs

- Exoplanets catalogs
  - www.exoplanet.eu
     Extrasolar planet encyclopedia
  - https://exoplanetarchive.ipac.caltech.edu
     NASA Exoplanet Archive
  - www.exoplanets.or
     Exoplanet Orbit Database (Jones et al. 2008)
- Planets around star X are denoted as X b, c, ... in alphabetic order *according to the discovery sequence* (not according to the semi-major axis, which would demand constant revision as additional planets are discovered around the same star)

13

14

# Histogram of number of exoplanet detections versus year of discovery/publication



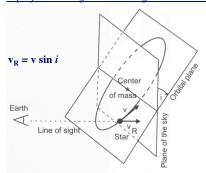
### Detection of exoplanets:

Geometric configuration of the observation

We call i the angle between the orbital spin and the line of sight (i.e., the angle between the orbital plane and the plane of the sky)

$$i=0^{\circ} \rightarrow \text{ face on}$$
  
 $i=90^{\circ} \rightarrow \text{ edge on}$ 

With this convention, the velocity vector of the motion of the central star in the orbital plane is projected along the line of sight with a factor  $\sin i$ 



15

### Detection of exoplanets:

Derivation of the orbital period and semi-major axis

- We use the third Kepler's law

$$P^2 = \frac{4\pi^2 a^3}{G(M_\star + m_p)}$$

- We assume that the planet mass is negligible compared to the mass of the central star:  $m_p \ll M_*$
- We estimate the mass of the central star,  $M_*$ , from a spectroscopic study of the star and models of stellar evolution
- In most cases we obtain a measurement of the orbital period, P using indirect methods. We then use the third Kepler's law to estimate the semimajor axis, a
- If the detection method provides a direct measurement of the semimajor axis, a, we use the third Kepler's law to estimate the orbital period, P

### Detection of exoplanets:

Indirect methods: temporal baseline of the observations

- Temporal baseline of the observations with indirect methods
  - The orbital period P is measured from the time variability of a stellar signal that bears signatures of the presence of a planet
     Different types of signal can be employed:
     stellar pulses, spectroscopy, photometry or angular position of the star
  - In order to measure P (and to derive a from the third Kepler's law), the star should be observed over a temporal baseline covering at least a few orbital periods
  - This leads to an observational <u>selection bias</u>: planets with long orbital periods will require a long temporal baseline of observations

17

### Detection of exoplanets:

Indirect methods: temporal baseline of the observations

- The orbital periods of the Solar System planets show that a temporal baseline in the order of tens of years would be required to prove the existence of periodicity for planets with  $a \ge 5$  AU
- This observational bias affects all indirect methods of exoplanet detection and favours the discovery of planets with short orbital periods, very close to the host star
  - This is (one of the reasons) why most detected exoplanets have orbital period of a few days and  $a \le 0.1$  AU

Planet	a [AU]	P [years]
Mercury	0.387	0.24
Venus	0.723	0.62
Earth	1.000	1.00
Mars	1.523	1.88
Jupiter	5.203	11.86
Saturn	9.537	29.42
Uranus	19.191	83.75
Neptun	30.069	163.72